First Aid for burns What to do:

Remove the victim to safety



Remove person from the area/ source of heat.

Remove clothing from the burnt area. Do not remove if stuck to the skin.



Cool the burn



Run cool water over the burn or submerge the burnt area, for 10 - 15minutes.



Cover the burn with a clean non-sticking dressing or cloth. Do not apply anything to the burnt area and do not break blisters.



Get further treatment

Call an ambulance or take the victim to the nearest clinic, hospital or doctor for further treatment.

To receive Sanlam's Takalani Sesame Parent Booklet absolutely FREE, just send your name, postal address and contact telephone number to:

Sanlam Effective Parenting FREEPOST CB 3388 PO BOX 439 **SANLAMHOF**



proudly sponsored by



Watch Takalani Sesame on SABC 1 & 2. Listen to Takalani Sesame on Ukhozi FM, Umhlobo Wenene FM, Motsweding FM and Thobela FM.



Every year thousands of children suffer burn injuries and many die as a result of a burn. Burns take a second to occur and a lifetime to overcome.

Types of Burns:

Open fire

e.g. candles, cooking and braai fires.



Fluids

e.g. boiling water, tea coffee and oil.

Electrical

e.g. electricity, lightning



Chemicals

e.g. pool acids, rust and paint removers, paraffin.

Other

e.g. stove plates, iron primus stove heater



Sun



Sunburn can cause serious damage to the skin.



Child Accident Prevention Foundation of Southern Africa

Preventing Burns from Fire

Keep matches. liahters, candles and chemicals out



of sight, and out of reach of children.



Open flames like cooking fires, candles and paraffin lamps are dangerous. They should not be left unattended and children should not play near them.

Extinguish all fires, candles, lamps, and heaters when leaving a room, house or before going to sleep.



Avoid hanging clothes in front of fires or over heaters to dry.

Fires and flammable liquids are a dangerous combination. Avoid this method of lighting a fire



Preventing Burns from Fluids

Keep electrical cords short and out of reach.



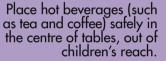
Always pour cold water first (and always test the temperature) when pouring water into a basin, bucket or bath.

Turn the hot water cylinder down to approximately 50 degrees





Turn saucepan handles to the back on the stove to prevent hot liquid burns.





Prevention is better than cure:



Thinking ahead



Install smoke alarms/ detectors in your home to increase your family's chances of surviving a fire.

Always have a bucket of sand or a fire extinguisher in the home (and do not use water on an electrical,



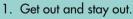
TAKALANI SESAME







What to do in the event of a fire:

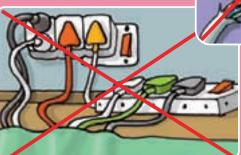


- 2. Crawl low under the smoke to exit. Air is cleaner on the floor.
- 3. Call the emergency services.
- 4. What to do if your clothes catch alight:
 - to the ground.
 - around to put out the flames.

A blanket or jacket may also help to smother the flames



Use safety plugs in wall sockets and fix faulty sockets or frayed electrical cords immediately.



Don't overload power points or run electrical wires under carpets. This could start a fire.



